

# **RIDING THE BIG DATA WAVE: COMPLEMENTING TRADITION WITH TRANSACTIONS**

This poster aims to identify the various forms of administrative, online and 'big data' utilised by the Australian Bureau of Statistics for the production and development of Services Producer Price Indexes and Turnover statistics.

**BIG DATA IN THE 21<sup>st</sup> CENTURY:** 

"90% of the data in the world today has been created in the last two years alone" – IBM.

"... a new kind of profession has emerged, the data scientist, who combines the skills of software programmer, statistician and story teller/artist to extract the nuggets of gold hidden under the mountains of data" - The Economist

"The value of big data lies in our ability to extract insights and <u>make better decisions</u>" – Dr. Michael Rappa

This will result in the collection of more relevant, insightful, timely and cost effective official statistics.

#### **ABS OBJECTIVE:**

Harness Big Data sources to create a richer, more dynamic and focused statistical picture of Australia for better informed decision making.

### **AUSTRALIAN GOVERNMENT OBJECTIVE:**

The Australian Government aims to be the world leader in the use of big data analytics to drive efficiency, collaboration and innovation within the public sector.

### WHAT IS BIG DATA?

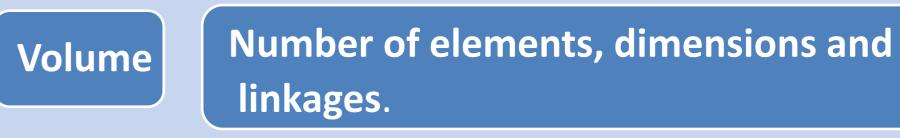
Generally large sets of data that is not sourced through traditional survey methodology.

- Web/online data sources
- Administrative data
- Transactions data
- Sensory data
- Satellite imagery

## WHY BIG DATA ?

- Higher quality.
- Cost effective.
- Greater coverage.
- Timely.
- Relevance.

# THE FOUR DIMENSIONS OF BIG DATA



#### **BIG DATA IN THE SPPI's**

The ABS uses online data and administrative data for the following Australian and New Zealand **Standard Industrial Classifications (ANZSIC, 2006):** 

Web/Online price collection:

- Class 6991 Professional Photography Services
- Class 6611 Passenger Car Rental/Hiring
- Class 4400 Accommodation Services

**Note:** Web/Online pricing data of road tolls, freight levies and publically operated postal services supplements a predominantly surveyed sample for several classes within Division I: Transport, Postal and Warehousing Services.

# **Administrative data collection:**

- Class 6932 Accounting Services (for small to medium firms only)
- Class 6712 Non-residential Property Operator Services
- Class 6720 Real Estate Services

<b>BIG DATA CHALLENGES</b>	Big data	<b>ISSUES FOR CONSIDERATION</b>
	raises <u>new</u>	<ul> <li>Business benefit.</li> </ul>
Sampling error:	<u>challenges</u>	<ul> <li>Privacy and public trust.</li> </ul>
<ul> <li>Quality is dependent on size.</li> </ul>	for National	<ul> <li>Technological feasibility.</li> </ul>
Non-sampling error:	<b>Statistical</b>	• Data acquisition - Reliance on external
<ul> <li>Coverage bias.</li> </ul>	Agencies in	providers.
<ul> <li>Self selection bias.</li> </ul>	respect to the	<ul> <li>Data integrity.</li> </ul>
<ul> <li>Measurement bias.</li> </ul>	privacy and	<ul> <li>Methodological soundness.</li> </ul>
Traps:	socurity of	Longovity with Big Data sources

	Diversity of courses formate modia and		
d	Variety       Diversity of sources, formats, media and content.		
	VelocitySpeed at which data is being produced, changed, received, and processed .		
	VeracityQuality and provenance: quality may be good, poor or undefined.		
	SPPID DEVELOPMENT AND BIG DATA The ABS Consumer Price Index is investing heavily in broadening the scope and use o big data in their collections.		
	The PPIs are following this initiative in the development of SPPI.		
	Class 9520 – Funeral, Crematorium and Cemetery Services - web/online data collection with survey data where applicable.		
	<b>ass 8102 – Higher Education Services</b> - web/online data collection. Non-market Government) pricing is available through web/online data collection.		
	Classes within <b>Division Q – health Care and Social assistance</b> is based upon utilising transactions data. Household and government expenditure at the service/product leve		

#### security of Longevity with Big Data sources

#### TAX (ATO) DATA 8

data.

# **ANNUAL ECONOMIC ACTIVITY SURVEY**

### Australian Industry cat.no.8155.0

- Business Activity Survey (BAS) data is received from the ATO via the ABS Business Register
- Complements (and supplements) financial survey data.
- Survey uses of BAS data include creation of benchmarks, weights, imputation and data confrontation.
- Replaces direct collection from micro –non-employing businesses; non-employing units contributing less than 2.5% of BAS turnover for each ANZSIC Class.

# **INNOVATION IN MICRO DATA LONGITUDINAL ANALYSIS:** EXPANDED ANALYTICAL BUSINESS LONGITUDINAL DATABASE (EABLD)

Project in partnership with Department of Industry and Science, and the ABS

#### **COMPLEMENTARY ESTIMATES** PROGRAM

- Synthetic estimates of Manufacturing industries (Division C) at ANZSIC Class
- Dataset created annually with cat.no. 8155.0 Australian Industry
- Utilises BAS data to model for units not selected in the Economic Activity Survey.

## Development work on Class 3109 – Other Heavy and Civil Engineering Construction administrative data from representative Engineering Consultancy firms.

# **PRICE SAMPLING DEVELOPMENT**

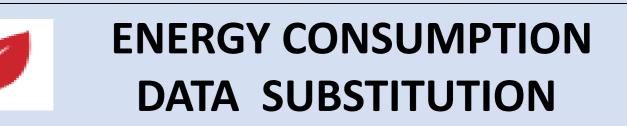
The PPI is looking to develop and access new technology that allows for the collection and use of big data for statistical purposes; examples are:

- Web-scraping technology.
- Machine-to-machine technology.

for all states and territories is captured.

Purpose built excel programs for the transfer of data into the prices system.

#### **MINING COMMODITY** DATA



- Data from state departments complemented by a number of other sources needed to 'fill the gaps', e.g. BREE (Bureau of Resources & Energy Economics) and APPEA (Australian Petroleum and Production Exploration Association).
- Presents National estimates for the mining industry, in respect of employment, major economic and financial aggregates, and quantity of mineral productions across the States and the Northern Territory.

# **National Greenhouse and Energy Reporting** Scheme (NGERS)

- Analytical project funded by Department of Industry and Science to measure undercoverage of NGERS dataset using ABS Environment data.
- NGERS energy consumption data to be used for subset of Energy, Water and Environment Survey (EWES) population, where the ABS statistical unit matches to NGERS reporting

- Firm level analysis of micro-economic drivers of performance, competitiveness and productivity.
- Integrates Tax data with ABS survey data for active businesses between 2001-02 to 2012-13.
- Provides a solid evidence base for productivity analysis, policy development and evaluation.
- Builds upon the ABS' Business Longitudinal Database (BLD) created in 2005.

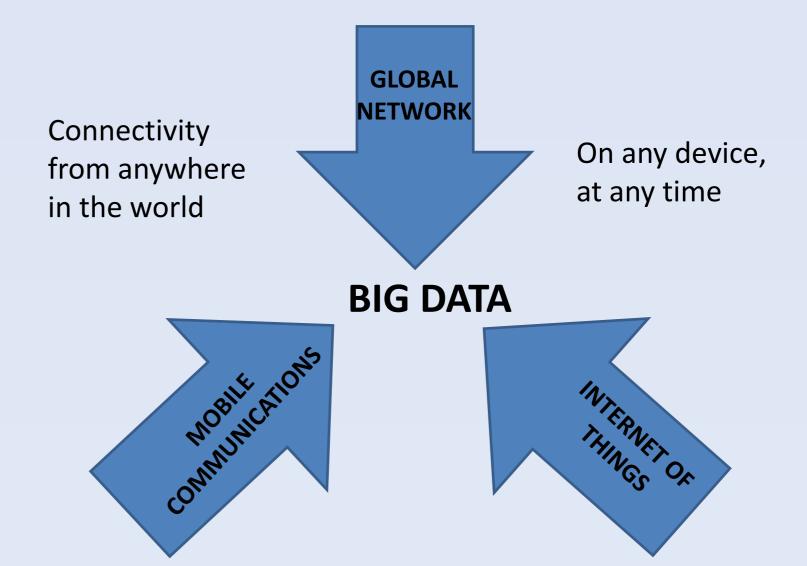
#### DATA SOURCED FROM THE ATO

- Business Activity Survey (BAS) Data
- Business Income Taxation (BIT) Pay As You Go (PAYG)

unit.

Approximately 15% of total survey sample population in scope of substitution, including large industry players.

#### **Collision point of global technology sources**



# FUTURE OF BIG DATA IN TURNOVER STATISTICS

- Standard Business Reporting (SBR)
- Electronic invoicing
- Private sector transactional data